







# Exterior transformation

More athletic and dynamic than ever, All-New CAPTUR boasts a strong SUV identity. The high ground clearance, the iconic two-tone body and the C-shaped LED signature lighting\* give it an unmistakable presence on the road.

<sup>\*</sup> Standard on S Edition and above





UK spec may vary. Sunroof and signature orange interior pack not available.



# Interior revolution

Inside the cabin All-New CAPTUR feels like a car from a class above. It has entered a new dimension of quality and comfort with high-grade materials, improved comfort and greater interior space. The Smart Cockpit angled towards the driver offers a unique driving position. The flying console coupled with the e-shifter\* brings a futuristic touch to the cabin.

\* Flying console with E-Shifter standard with Plug-in Hybrid versions



Flying console with e-shifter - standard with E-TECH Plug-in Hybrid





# Technology made simple

With the new EASY LINK multimedia system, accessing connected services has never been so simple. It's compatible with Android Auto™ and Apple CarPlay™, so you can easily connect your smartphone and get your favourites apps on the 7"\* or 9.3"\*\* touchscreen. All-New CAPTUR comes with 3-year free 4G connectivity allowing automatic maps updates and access to real-time traffic or fuel prices. With the Google Search function you don't need to know the exact address of your destination, simply type the name of the place and the navigation system will find it for you.

Android Auto™ is a trademark of Google Inc. Apple CarPlay™ is a trademark of Apple Inc.

<sup>\* 7&</sup>quot; touchscreen on Play (no navigation) and Iconic (with navigation)


 $<sup>\</sup>star\star\star$  9.3" touchscreen on S Edition (stock units only) and E-TECH Launch Edition





# Always connected with MY Renault

Accessible on your smartphone through the MY Renault App or on a web portal, MY Renault allows you to interact with your vehicle remotely via a range of connected services designed to make your life easier. It will allow you to plan your journeys, locate your vehicle or monitor servicing requirements and schedule an appointment to your chosen Renault dealership.






Model shown with 10" TFT Driver Information Display only available with E-TECH PHEV

# Discover MULTI-SENSE

All-New CAPTUR offers a driving experience adaptable to your mood. The MULTI-SENSE\* system allows you to chose between 3 driving modes (My Sense, ECO or Sport) and 8 different colours for the ambient lighting.



<sup>\*</sup> Standard on S EDITION and above





# Make no compromise on practicality

Enjoy a large SUV interior space designed to give you maximum comfort. Make the most of one of the largest boot volume in the category (up to 536L\*). The ingenious sliding rear bench can slide 16cm forwards or backwards, creating either more space for passengers or a larger boot. Need to transport long or bulky items? Make room in the back thanks to the folding bench seat to benefit from a huge 1,275 l of space.



<sup>\*</sup>Petrol versions






# All-New CAPTUR E-TECH Plug-in Hybrid: electric on demand

All-New CAPTUR E-TECH Plug-in Hybrid is the most efficient, yet most dynamic CAPTUR to date. Combining an efficient 1.6L petrol engine with a 9.8 kWh battery and two electric motors, it delivers 160 hp and allows day-to-day full electric driving; ideal for zero emission commuting. On the occasional long journeys, All-New CAPTUR E-TECH Plug-in will run using both the petrol engine and the electric motors offering unprecedented flexibility. This clever combination is the result of Renault's decade-long expertise in electric vehicles coupled with Formula 1® technology applied to road cars.









# The best of both worlds

All-New CAPTUR E-TECH Plug-in offers all the benefits of CAPTUR and more. Experience a cleaner, more dynamic SUV drive with confident acceleration while lowering your running costs. Charging is also simple: it will take up to 4h15\* at home on mains socket or 3h on a dedicated home wallbox. Alternatively, you can also use one of the thousands of public charge points across the UK.



\*Estimated charging time on a UK 3-pin domestic socket with 230V and 13A.

# E-TECH Launch Edition

To celebrate our first ever Plug-in Hybrid model we have designed the E-TECH Launch Edition. In addition to the S Edition trim equipments, this limited edition features unique design elements with blue and copper touches inside and out.



# Charging the All-New CAPTUR E-TECH Plug-in

Charging every day is important to make the most of All-New CAPTUR E-TECH Plug-in.

Charging method	ng method Usually found at Emp		
3-pin plug <sup>(2)</sup>	Home	4h15 <sup>(1)</sup>	
3.7 kW / 7kW	Home / Work / Public locations (supermarket, street)	3h	
22 kW	Work / Public locations (supermarket, street)	3h	

All-New CAPTUR E-TECH Plug-in can charge at a maximum rate of 3.7 kW.

## What are the benefits of each charging method?

Charging location	Benefits
At home	The most convenient way to charge your All-New CAPTUR E-TECH Plug-in is at home overnight so you can enjoy a full battery every morning
At work	Plug in when you're at work so you can leave fully charged at the end of the day and maximise zero emission driving on your way home
At public locations	Public charging gives you the opportunity to top up your battery at convenient locations like supermarket or car parks

#### Not sure to find charge points around you?

Use your EASY LINK navigation or MY Renault APP to find local charge points around your route.




# Charging cables

**3-pin socket cable**<sup>(2)</sup>: this cable comes as standard and can be plugged to a domestic 3-pin socket. Length: 6.5m & maximum current: 10A. Charging time: up to 4h15.

**Type 2 (mode 3):** also coming standard, this is the cable you would need to use if you install a dedicated charger at home. Length: 6m. Charging capacity: 3.7 kW. Charging time: 3h.

# 8 year battery warranty

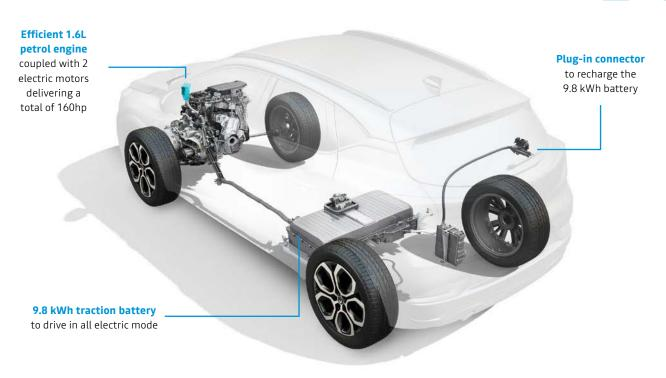


For added reassurance and peace of mind, the traction battery on All-New CAPTUR E-TECH comes with an 8 year/100,000 mile warranty<sup>(3)</sup>, giving you confidence in our technology and on the road.

<sup>(1)</sup> Charging time depends on temperature, battery wear, power delivered by the station and battery charge level. (2) Estimated charging time on a UK 3-pin domestic socket with 230V and 13A. (3) 8 year/100,000 mile traction battery warranty (whichever is reached first). For full Warranty Terms and Conditions please visit www.renault.co.uk/warranty.

# Driving the All-New CAPTUR E-TECH Plug-in





# It drives easily, just like an automatic

# **Starting off**Always in electric mode

All-New CAPTUR E-TECH Plug-in makes no noise when you start it. It uses the main electric motor to start in full electric mode; improving fuel economy, reducing emissions and maximising driving comfort.

# **Electric drive**Zero-emission drive

Use it like an electric car for dayto-day trips to reduce the running costs and enjoy the pleasure of electric drive.

# **Hybrid drive**The best of both worlds

On the occasional long journeys the electric motors and the petrol engine work together to maximise fuel economy. The vehicle will always choose the optimal mode to maximise efficiency.

# Deceleration / braking Energy recovery

Just like on a Formula 1® car, the system will capture energy through regenerative braking to help recharge your battery. This boost increases when you select the B Mode on the gear selector.

# **Reversing**Always in electric mode


Reversing is always in full electric mode to further improve fuel economy and lower exhaust emissions.

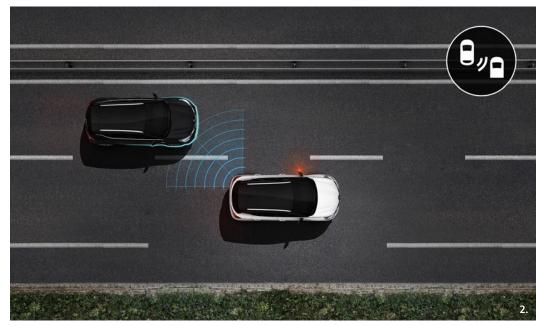


# Cutting edge technology

All-New CAPTUR is equipped with the highest level of technology designed to improve safety. It also features technologies from the class above, paving the way to autonomous driving.

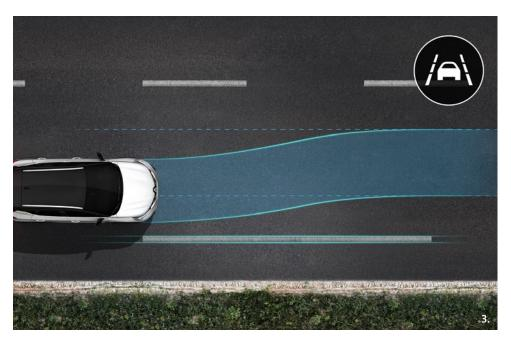
- 1. Renault Pure Vision LED headlights. Standard across the range, the Pure Vision full LED headlights provide greater visibility at night. With automatic high-beam\*, All-New CAPTUR will switch to low beam as you enter a built up area or approach another vehicle.
- **2. Blind Spot Warning.\*\*** With the Blind Spot Warning system, an indicator light located on each of your door mirrors will warn you when a vehicle is in your blind spot.

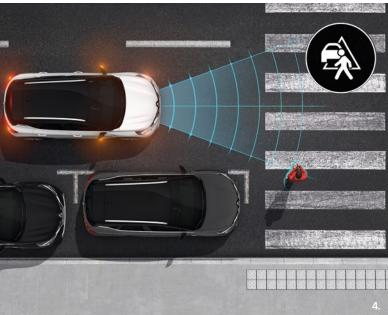


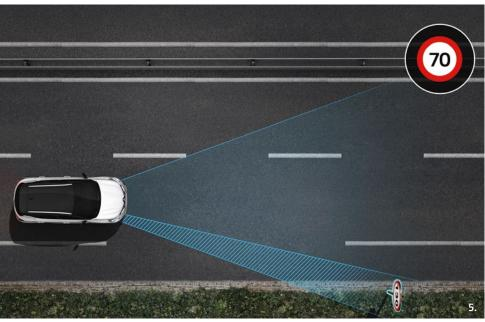


<sup>\*</sup> S Edition, BOSE Launch Edition and E-TECH Launch Edition

<sup>\*\*</sup> Standard on S Edition and above







- **3.** Lane Departure Warning and Lane Keeping Assist. Standard across the range, these driver aids alert you and gently correct your trajectory if your vehicle changes lane without signalling.
- **4. Active Emergency Braking System.** All-New CAPTUR watches over you and your surroundings. If there is sharp braking or a pedestrian crossing, All-New CAPTUR warns you and can automatically perform emergency braking.
- **5. Traffic Sign Recognition.** All-New CAPTUR informs you of speed limits thanks to a camera so you are always aware of speed limits.







- It's stylish, with a distinctive SUV look and an iconic two-tone paint
- It's comfortable with a large cabin and a high driving position to dominate the roads
- It's practical with one of biggest boot in the class and a sliding rear bench
- It has low running costs, and is available with an E-TECH plug-in hybrid (PHEV) version
- It makes no compromise on safety with a host of features as standard and a 5-star Euro NCAP rating





# Colours





















- (1) Non metallic paint
- (2) Optional metallic paint
- (3) Optional Renault ID metallic paint
- \*Stock orders only

Every effort has been made to ensure that the information, descriptions, and images were correct at the time of publication however images may not always reflect the exact version selected. It should be noted that limitations on screen do not permit the subtle paintwork shades on this page to be shown with absolute accuracy.

# **Exterior Customisation**



## A large choice of combinations

Customise your CAPTUR with a choice of 10 body colours and 4 roof colours for a two-tone look.

Body/roof colour*	Diamond Black	Highland Grey	Alabaster White	Desert Orange
Boston Blue				-
Diamond Black				
Oyster Grey			-	
Highland Grey			-	
Arctic White			-	
Alabaster White**		-		
Desert Orange				
Flame Red		-	-	-
Iron Blue				-
Celadon Blue				

<sup>\*</sup> Also available with one-tone. Optional two-tone on Play \*\*Alabaster White as a body colour on stock orders only

## Choose between 4 roof colours







Diamond Black Highland Grey

Alabaster White

Desert Orange

## PLAY - All the essentials of a modern SUV





17" Nymphea flex wheel



Black and grey cloth upholstery



#### Safety & Driving Assistance

- · Anti drill door locks and locking fuel cap
- Central door locking
- Deadlocking
- Driver and passenger front, side, head and curtain airbags
- Driver height adjustable seat belt
- Front and rear no seatbelt warning sound
- Front dash warning indicator in case of heavy braking
- ISOFIX child seat fixing points on rear outermost seats
- RAID (Renault Anti Intruder Device) automatic door locking
- Rear door and window child locking function (front driver door control panel) for rear door
- Remote central locking with Thatcham approved immobiliser (Thatcham category 2)
- Tyre inflation kit
- Tyre pressure warning light

- Front driver window with one touch facility and anti-pinch function
- ABS with EBA (Emergency Brake Assist)
- Active Emergency Braking System (AEBS)
- Traffic Sign Recognition
- Cruise control and speed limiter
- ECO mode function
- ESC (Electronic Stability Control)
- Gear change indicator
- Hill Start Assist
- Trip Computer
- Distance warning alert
- Variable assistance electric power steering
- · Automatic headlights and windscreen wipers
- Rear windscreen wiper
- Electronic parking brake
- Lane Departure Warning
- Lane Keep Assist
- E-Call: automated emergency call

#### Exterior

- 17" Nymphea flex wheel
- Full LED front and rear headlights with integrated daytime running lights
- Door mirrors body coloured, auto folding, electrically adjustable and heated
- Tinted rear windows
- Black gloss side door protection with chrome insert

#### Interior

- Black soft touch dashboard with black gloss air vent surrounds
- Synthetic leather steering wheel
- Black and grey cloth upholstery

#### Comfort and Convenience

Hands-free keycard

- Automatic air conditioning with one touch quick demist function and air quality regulator
- Driver's seat height adjustment
- Front electric windows with one touch function
- Rear electric windows
- Heating system with pollen filter
- Height and reach adjustable steering wheel
- Rear seats 60:40 split and fixed base
- Central console with storage

#### Communication and On-board Technology

- 12V socket
- 4.2" TFT Driver information display
- EASY LINK: 7" touchscreen with Bluetooth, DAB radio, USB ports and compatible with Apple CarPlay™ & Android Auto™

<sup>\*</sup>Vehicle specification, price, technical features and consumption figures may vary for any new factory orders due to new models being launched. Please speak to your local dealer for more information prior to placing an order.


# ICONIC - Added comfort and style





17" Bahamas alloy wheels







## Additional equipment to PLAY

## **Driving Assistance**

• Rear parking sensors

#### Exterior

- 17" Bahamas alloy wheels
- · Longitudinal roof bars
- Extra-tinted rear windows and tailgate
- Two-tone colour paint

### Communication and On-board Technology

 EASY LINK: 7" touchscreen with Navigation, Bluetooth, DAB radio, USB ports and compatible with Apple CarPlay™ & Android Auto™

## S EDITION - A premium look with of host a new technologies





17"'Bahamas' diamond cut alloy wheels



Black and grey cloth upholstery with synthetic leather and grey stitching



## Additional equipment to ICONIC

## **Driving Assistance**

- Full C-shape LED front signature lighting (daytime running lights)
- Automatic high beam headlights
- Font and rear parking sensor with rear-view camera
- Blind Spot Warning
- Electronic parking brake with auto-hold function
- Auto-dimming rear-view mirror

#### Exterior

- 17" Bahamas diamond cut alloy wheels with grey inserts
- · Shark fin antenna

#### Interior

 Black and grey cloth upholstery with synthetic leather and grey stitching

### Communication and On-board Technology

- EASY LINK: 9.3" portrait touchscreen with, Bluetooth, DAB radio, USB ports and compatible with Apple CarPlay™ & Android Auto™
- MULTI-SENSE: 3 driving modes and 8 ambient lighting
- 7" TFT Driver information display
- · Wireless phone charger

## E-TECH Plug-in specific equipments

- Exterior E-TECH badge on B-Pillar and tailgate
- Interior E-TECH badge on central console
- 10" TFT driver information display
- Flying console with e-shifter
- Type 2 (mode 3) charging cable
- 3-pin socket charging cable
- EV button to activate 'PURE' mode (100% electric drive)

## E-TECH LAUNCH EDITION - An exclusive design to celebrate our first-ever PHEV





18" Pasadena Diamond cut Alloy wheels with grey inserts





Exclusive grey cloth upholstery with blue stitching

## Additional equipment to S EDITION

### Exterior

- 18" Pasadena diamond cut alloy wheels with grey inserts
- Exclusive blue and copper exterior touches

#### nterio

- Exclusive grey cloth upholstery with blue stitching
- E-TECH illuminate door sills
- E-TECH floor mats

## E-TECH Plug-in specific equipments

- Exterior E-TECH badge on B-Pillar and tailgate
- Interior E-TECH badge on central console
- 10" TFT driver information display
- Flying console with e-shifter
- Type 2 (mode 3) charging cable
- 3-pin socket charging cable
- EV button to activate 'PURE' mode (100% electric drive)

# Upholstery





<sup>(2)</sup> Standard on S Edition

# Wheels trims



17" Nymphea Flex wheels



18" Pasadena diamond cut alloy wheels



17" Bahamas alloy wheels



17" Bahamas diamond cut alloy wheels

	17" Nymphea Flex wheels	17" Bahamas alloy wheels	17" Bahamas diamond cut alloy wheels	18" Pasadena diamond cut alloy wheels
Play	•	-	-	-
Iconic		•	-	-
S Edition		-	•	-
E-TECH Launch Edition	1 -	-	-	•

●= Standard (therefore no cost) ○= Optional -= Not available

# Equipment and options\*

	PLAY	ICONIC	S EDITION	E-TECH LAUNCH EDITION
SAFETY AND DRIVING ASSISTANCE				
Space-saver spare wheel	0	0	0	<del>-</del>
Airbag deactivation - front and side, drivers and passengers	•	•	•	•
Anti drill door locks and locking fuel cap	•	•	•	•
Central door locking	•	•	•	•
Deadlocking	•	•	•	•
Driver and passenger front, side, head and curtain airbags	•	•	•	•
Driver height adjustable seat belt	•	•	•	•
Front and rear no seatbelt warning sound	•	•	•	•
Front dash warning indicator in case of heavy braking	•	•	•	•
ISOFIX child seat fixing points on rear outermost seats	•	•	•	•
RAID (Renault Anti Intruder Device) automatic door locking	•	•	•	•
Rear door and window child locking function (front driver door control panel) for rear door	•	•	•	•
Remote central locking with Thatcham approved immobiliser (Thatcham category 2)	•	•	•	•
Tyre inflation kit	•	•	•	•
Tyre Pressure Warning Light	•	•	•	•
Front driver window with one touch facility and anti-pinch function	<del>_</del>	•		•
ABS with EBA (Emergency Brake Assist)		<del>_</del>	•	
Renault Automatic Emergency assist (E-Call)	•		•	•
Traffic Sign Recognition		•	•	•
Cruise control and Speed limiter	•	•	•	•
	•	•	•	•
Full LED headlights	•	•	-	-
C-shaped LED front lighting signature	-	-	•	•
Rear fog light	•	•	•	•
ECO mode function	•	•	•	•
ESC (Electronic Stability Control)	•	•	•	•
Gear change indicator	•	•	•	•
Rear parking sensors	<u> </u>	•	•	•
Rear, front parking sensors & rear-view camera		-	•	<u> </u>
Hill Start Assist	•	•	•	•
Trip Computer	•	•	•	•
Distance warning alert	•	•	•	•
Variable assistance electric power steering	•	•	•	•
Automatic high beam	-	-	•	•
Automatic headlights and windscreen wipers	•	•	•	•
Rear windscreen wiper	•	•	•	•
Blind Spot Warning	-	-	•	•
Lane Departure Warning	•	•	•	•
Lane Keep Assist	•	•	•	•
Active Emergency Breaking System (AEBS)	•	•	•	•
Electronic parking brake	•	•	-	-
Electronic parking brake with auto-hold function	-	-	•	•
Auto-dimming rear-view mirror	-	-	•	•
EXTERIOR DESIGN				
17" Nymphea flex wheels				
17" Bahamas alloy wheels	<u> </u>		<u>-</u>	<u> </u>
	<del>-</del>	•		
17" Bahamas diamond cut alloy wheels with grey inserts	<del>-</del>	-	•	<del>-</del>

	PLAY	ICONIC	S EDITION	E-TECH LAUNCH EDITION
18" Pasadena diamond cut alloy wheels with grey inserts	-	-	-	•
Door mirrors - Body coloured, electrically adjustable and heated	•	•	•	•
Longitudinal roof bars	-	•	•	•
Body coloured door handles	•	•	•	
Black gloss side door protection with chrome insert	•	•	•	•
Bumpers - body coloured	•	•	•	•
Two-tone paint	0	•	•	•
INTERIOR STYLING				
Black soft touch dashboard with black gloss air vent surrounds	•	•	•	•
Synthetic leather steering wheel	•	•	-	-
Black and grey cloth upholstery	•	•	-	-
Black and grey cloth upholstery with synthetic leather and grey stitching	-	-	•	•
Tinted rear windows	•	-	-	-
Extra-tinted rear windows and tailgate	-	•	•	•
COMFORT AND CONVENIENCE				
Automatic air conditioning with one touch quick demist function and air quality regulator	•	•	•	•
Driver's seat height adjustment	•	•	•	•
Front and rear electric windows	•	•	•	•
Heating system with pollen filter	•	•	•	•
Height and reach adjustable steering wheel	•	•	•	•
Rear seats - 60:40 split and fixed base	•	•	•	•
Central console with storage	•	•	•	•
Hands-free keycard	•	•	•	•
COMMUNICATION AND ON-BOARD TECHNOLOGY				
EASY LINK : 7" touchscreen with Bluetooth, DAB radio, USB ports and compatible with Apple CarPlay™ & Android Auto™	•	-	-	-
EASY LINK: 7" touchscreen with Navigation, Bluetooth, DAB radio, USB ports and compatible with Apple				
CarPlay™ & Android Auto™	-	•	-	
EASY LINK : 9.3" portrait touchscreen with Navigation, Bluetooth, DAB radio, USB ports and compatible with Apple CarPlay™ & Android Auto™	-	-	•	•
MULTI-SENSE: 3 driving modes and 8 ambient lighting	-	-	•	•
4.2" TFT Driver information display	•	•	-	<u>-</u>
7" TFT Driver information display	-	-	•	
10" TFT Driver information display - Standard with E-TECH Plug-in	-	-	-	•
Wireless phone charger	-	-	•	•
E-TECH PLUG-IN SPECIFIC EQUIPMENT				
3-pin socket charging cable - Length: 6.5m & maximum current: 10A. Charging time: 4h15	-	-	•	•
Type 2 (mode 3) charging cable - Length: 6m. Charging capacity: 3.7 kW. Charging time: 3h	-	-	•	•
EV button to activate 'PURE' mode (100% electric drive)	-	-	•	•
Scheduled charging, heating and air conditioning using the EASY LINK multimedia system	-	-	•	•
Flying console with e-shifter	_	-	•	•
'B' Brake Mode - One-pedal driving with increased regenerative braking	-	-	•	•

<sup>• =</sup> Standard (therefore no cost); o = Optional; - = Not available; Android Auto<sup>TM</sup> is a trademark of Google Inc. Apple CarPlay<sup>TM</sup> is a trademark of Apple Inc.
\*Vehicle specification, price, technical features and consumption figures may vary for any new factory orders due to new models being launched. Please speak to your local dealer for more information prior to placing an order.

# Key information\*

For prices, please refer to the Renault Car Price Guide available at your local dealer and on www.renault.co.uk

VERSIONS	WLTP CO <sub>2</sub> (g/km) Combined	Fuel type	Combined fuel consumption (mpg)**	ВНР	Benefit in kind†	Insurance group
Play TCe 100	136	Petrol	47.1	100	30%	8
Iconic TCe 90 MY21	133	Petrol	47.9	90	29%	7
Iconic TCe 130	144	Petrol	44.1	130	31%	14
Iconic TCe 140 Auto EDC MY21	134	Petrol	47.9	140	29%	16
Iconic dCi 95	125	Diesel	58.9	95	32%	11
S Edition TCe 100	137	Petrol	46.3	100	30%	8
S Edition TCe 90 MY21	134	Petrol	47.9	90	29%	8
S Edition TCe 130	144	Petrol	44.1	130	31%	14
S Edition TCe 140 Auto EDC MY21	136	Petrol	47.1	140	30%	16
S Edition E-TECH Plug-in Hybrid 160 Auto	34	Petrol / Electric	188.3	160	10%	15
E-TECH Launch Edition Plug-in Hybrid 160 Auto	36	Petrol / Electric	177.6	160	10%	15

<sup>\*</sup>Vehicle specification, price, technical features and consumption figures may vary for any new factory orders due to new models being launched. Please speak to your local dealer for more information prior to placing an order.

<sup>\*\*</sup>WLTP figures shown are for comparability purposes. Actual real-world driving results may vary depending on factors such as weather conditions, driving styles, vehicle load or any accessories fitted after registration. Depending on options fitted WLTP figures may differ, resulting in a different Vehicle Excise Duty (VED) and Benefit-in-Kind BIK) rates. Please consult with local dealer or refer to www.renault.co.uk/configurator for more information.

†Benefit-in-Kind rates for vehicles registered from 6th April 2020, Renault UK Limited does not offer tax advice and recommends that all company car drivers consult their own accountant with regards to their particular tax position.

OPTIONS	Play	Iconic	S Edition	E-TECH Launch Edition
Space-saver spare wheel*	0	0	0	-
Non Metallic Paint: Boston Blue	•	•	•	-
Metallic Paint: Arctic white with Black roof	0	0	0	•
Metallic paint: Oyster Grey, Diamond Black, Highland Grey, Arctic White, Alabaster White** (Alabaster white N/A on E-TECH Launch Edition)	0	0	0	0
Renault id metallic paint: Desert Orange, Flame Red, Iron Blue, Celadon Blue	0	0	0	-
One-tone paint - Does not include paint cost	•	0	0	-
Two-tone paint - Does not include paint cost	0	● (FOC)**	● (F0C)	● (FOC)

•= Standard; o= Optional; -= Not available \*Not available with E-TECH Plug-in \*\*Stock orders only

#### **EASYLIFE SERVICE PLAN**

3 Years / 30,000 miles

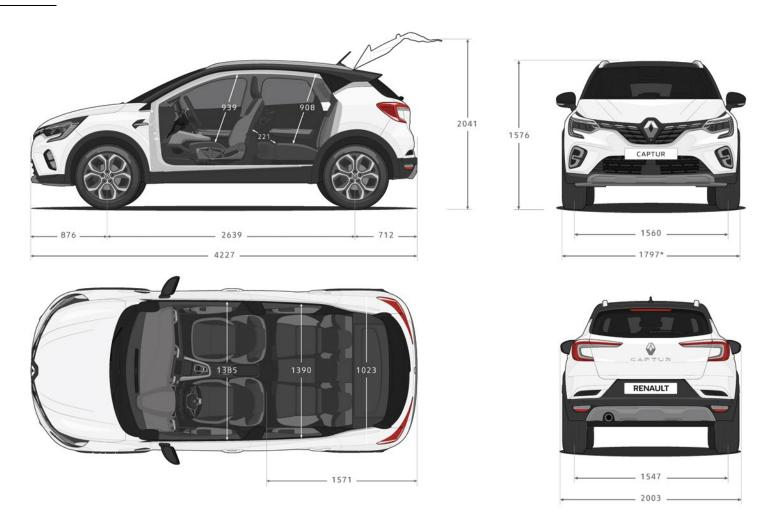
4 Years / 40,000 miles

One off\* and monthly\*\* payment options available

\*The EasyLife Service Plan offer is available for all retail vehicles and valid at participating dealers only or Renault.co.uk and can be purchased up to 12 months after registration or before the first service (whichever is sooner). Vehicles must be ordered between 8 March 2021 and 30 June 2021 and registered by 30 September 2021. \*\*The EasyLife Service Plan is available for eligible retail vehicles on a 36 or 48 monthly payment option and are only available at point of signing a finance agreement provided by Renault Finance. Rivers Office Park, Denham Way, Rickmansworth, WD3 9YS. Guarantees and indemnities may be required. You must be a UK resident (excluding the Channel Islands) and over the 18 to apply for finance. Terms & Conditions apply.

The Renault Service plan covers the manufacturer's minimum maintenance programme requirements for the term of the Service Plan purchased (refer to the Warranty and Service sheet in the Handover Document wallet for details). The plan ends when you reach the age or mileage limit (whichever comes first). Services must be carried out in line with the manufacturer's minimum maintenance programme requirements and servicing intervals within +/-1 month or 1,000 miles of the service interval and can only be carried out at a Renault Approved outlet. Service plans do not cover wear and tear items such as (but not limited to) tyres, wiper blades or brakes. For Service plan full Terms & Conditions visit www.renault.co.uk/owners. Cannot be part exchanged, refunded or transferred. All prices quoted are MRRP.

# Dimension diagrams



# Volumes

BOOT VOLUME (VDA)	Litres
Boot volume with bench seat pushed back (petrol/diesel/PHEV)	422/406/265
Boot volume with bench seat pushed forward (petrol/diesel/PHEV)	536/520/379
Boot volume with bench seat folded down (petrol/diesel/PHEV)	1,275/1,275/1,118

# Technical Specification

	TCe 90	TCe 100	TCe 130	TCe 140 Auto EDC	dCi 95	E-TECH Plug-in Hybrid 160 Auto
ENGINE						
Emission standard	EU6D Full (RDE2)	EU6D Temp (RDE)	EU6D Temp (RDE)	EU6D Full (RDE2)	EU6D Temp (RDE)	EU6D Full (RDE2)
Protocole	WLTP	WLTP	WLTP	WLTP	WLTP	WLTP
Displacement (cc)	999	999	1333	1333	1461	1598
Bore x Stroke No of Cylinders/Valves	72.2 x 81.34 3/12	72.2 x 81.34 3/12	72.2 x 81.34 4/16	72.2 x 81.34 4/16	76 x 80.5 4/8	78x83,6 4/16
Maximum Power - kw ISO (hp DIN)	67 kW (90 hp) / 4600 rpm	74kW (100hp) / 5000 rpm	96kW (130hp) / 5000 rpm	103 kW (140hp) / 4500 rpm	70kW (95hp) / 3750 rpm	118kW (160hp)^
Maximum torque - Nm ISO (mkg DIN)	160 Nm / 2000 rpm	160 Nm / 2750 rpm	240 Nm / 1600 rpm	260 Nm / 1750 rpm	240 Nm / 1750 rpm	Petrol engine: 144 / 3200 rpm Electric Motor: 205
Injection Type	Turbo / Multipoint sequential	Turbo / Multipoint sequential	Turbo / Direct injection	Turbo / Direct injection	Turbo / Common Rail	MPI double injector
Fuel Type	Unleaded petrol	Unleaded petrol	Unleaded petrol	Unleaded petrol	Diesel	Petrol Hybrid (PHEV)
Battery type (PHEV only)						Lithium-ion (68 cells)
Voltage (V) (PHEV only)			N/A			345
Capacity (kWh) (PHEV Only)	50116	BOUG	Boule	50116	COLLE	9.8
Valve Gear	DOHC	DOHC	DOHC	DOHC	SOHC	DOHC
Stop and Start	Yes	Yes	Yes	Yes	Yes	Yes
GEARBOX						
Number of Forward Gears	6	5	6	7	6	6
Manual - Automatic	Manual	Manual	Manual	Automatic (EDC)	Manual	Automatic (multimode)
STEERING						
Power Assisted			Variable electric as Standard			
Turning Circle between kerbs/walls m			11.1			11.1
Number of steering wheel turns with standard tyres			2.63			2.63
SUSPENSION						
Front		MacE	Pherson type with rectangula	r shaped lower arm and anti-rol	l har	
Rear		Tidel		nmed deflection - coil springs		
			, , , , , , , , , , , , , , , , , , ,			
WHEELS / TYRES						
Tyres (17" wheels)	215/60 R17 96 H	215/60 R17 96 H	215/60 R17 96 H	215/60 R17 96 H	215/60 R17 96 H	215/60 R17 96 H
Tyres (18" wheels)	215/55 R18 95 H	215/55 R18 95 H	215/55 R18 95 H	215/55 R18 95 H	215/55 R18 95 H	215/55 R18 95 H
BRAKING SYSTEM						
Anti-locking Braking Systems (ABS)			Star	ndard		
Electronic Brake Distribution (EBD)				ndard		
Front: Ventilated Discs (mm) / width (mm)			280 /24 (16/17')			296/26 (16/17')
Rear: Drum (T) / Discs (DP) Ø (mm) - width (mm)			Drum - 9"			Discs - 290 / 13
PERFORMANCE						
Maximum Speed mph (kph)	104.4 (168)	107/(173)	121 (195)	122 (196)	110.00	107 (173)
0- 62 mph in seconds (0-100 km/h)	14	13.3	10.6	9.2	14.4	10.1
Standing 400 metres (s)	19.3	19.1	17.7	16.7	19.6	17.5
Standing kilometre (s)	35.4	34.8	31.8	30.3	14.4	31.6
FUEL CONSUMPTION AND EMISSIONS*						
Combined (mpg)	47.9 - 47	45.6 - 47.1	42.8 - 44.1	TBC	56.5 - 58.9	177.6-188.3
Combined (L/100 km)	5.9 - 6.0	6.0 - 6.2	6.4 - 6.6	TBC	4.8 - 5.0	1.5-1.6
WLTP CO <sub>2</sub> (g/km)	133 - 135	136-141	144-148	TBC	124-130	33-36
WEIGHT			422.	42.5		4=
Kerb Weight (Excluding Driver) (kg)	1306	1190	1234	1267	1295	1564
Payload (kg) (min/max) Gross Vehicle Weight (kg)	447 / 571 1753	435/561 1751	435/541 1775	447/567 1834	435/548 1843	435/496 2060
Gross Train Weight (kg)	2953	2951	2975	3034	1843 3043	2060
Maximum Towing Weight Braked - Driver Only (kg)	1200	1200	1200	1200	1200	750
Maximum Towing Weight Unbraked - Driver Only (kg)	645	630	665	700	685	650

## **SERVICE INTERVALS**

Service intervals

A Service: 12 months or 18,000 miles for the first service then every 24 months or 18,000 miles

B Service: 24 months or 18,000 miles

<sup>\*</sup>WLTP figures shown are for comparability purposes; only compare figures with vehicles tested to the same technical procedures. Actual real world driving results may vary depending on factors such as weather conditions, driving styles, vehicle load or any accessories fitted after registration. WLTP is a new test used for fuel consumption and CO<sub>2</sub> figures. Please visit renault.co.uk/configure for WLTP figures for any selected options. ATotal powertrain output which includes the petrol engine and the two electric motors combined

# Accessories



- 1. Underbody Welcome Light.\* Don't get lost again in a poorly lit car park. The All-New CAPTUR lights up automatically when you either approach it or simply press a button on your key.
- 2. Shark Antenna.\* Add a sporty touch with the Shark Antenna, perfectly integrated in to the shape of your All-New CAPTUR. Compatible with digital audio broadcasts (DAB).
- **3. Standard Boot Liner.** Essential for protecting the boot of your All-New CAPTUR and transporting larger objects. The liner fits the boot of your vehicle perfectly and it's semi-rigid material makes it easy to both fit and clean.
- **4. Illuminated CAPTUR Door Sills.\*\*** An elegant and modern touch everytime you open the doors of your All-New CAPTUR. Finished with the CAPTUR logo, these sills also protect your vehicle's doors from damage.
- **5. Wireless smartphone charger.** Forgotten your charging cable? No problem. With the new wireless smartphone charger, you can charge your phone on the go. The charging platform is located in the central console of the vehicle for ease of use.
- \* These accessories require registration of the vehicle before fitment.
- \*\* Also available in a non-illuminated version.

Accessories are fitted post-production, and may have an impact on real world fuel (actual) consumption and CO<sub>2</sub> figures.

For more information, consult the All-New CAPTUR accessories brochure. For prices, please refer to Renault Car Price Guide.









# Carlab Quality

"From creation in our design studios through to production and customer deliveries, striving for quality is what quides us".

Laurens van den Acker – Senior Vice President of Renault Corporate Design

#### Renault CAPTUR, the benchmark reinvented

A pioneer in the urban SUV segment, All-New CAPTUR reinvented itself by building on the DNA that has made its success. It transformed to show off the modern lines of an SUV that is both athletic and dynamic. True to itself, All-New CAPTUR sets new standards for the class with a refined and comfortable cabin and intuitive technologies.



#### A true SUV stance

Its reinvented design, the precision of its adjustments and its 100% LED lighting with C-shaped signature lighting at the front and rear as well as its decorative chrome inserts give All-New CAPTUR a smart appearance.



#### An interior revolution for a high-quality cabin

Equipped with the latest technologies and the largest screens in the category, the "smart cockpit" sports a resolutely modern design for a more immersive driving experience. The cabin changes its dimensions in terms of quality and comfort, which is worthy of upper classes. Premium materials, soft coating for the dashboard, door panels and the outline of the centre console, careful thought to furnishing, new seat architecture: the effects are felt at all levels.



#### A new technological dimension

All-New CAPTUR makes driving assistance available to all so that you can take to the road with peace of mind. The latest new feature is the motorway and traffic assistant. Providing a significant improvement in driving comfort and peace of mind in traffic jams and on motorways – it is a first step towards autonomous vehicles. The Renault EASY CONNECT range brings together a host of applications such as MY Renault, platforms like the new Renault EASY LINK multimedia system and connected services such as remote vehicle management. Its goal is to facilitate the new uses of connected mobility, both inside and outside the vehicle.

# Renault Services

## **5 Year Warranty**

Your Renault car is covered by a warranty package for up to 5 years from date of first registration with unlimited mileage during the first 24 months, then limited to a total of 100,000 miles or 5 years, whichever comes first. Your Renault Dealer is able to repair or replace without charge, parts that are found to have a material or assembly defect that is recognised by Renault. The paintwork warranty runs for 3 years and the anticorrosion warranty for 12 years.

#### 3 Year Roadside Assistance

Should you need it, we'll provide emergency roadside repairs or tow you to the nearest Renault Dealer. This service is available 24 hours a day and is provided for 36 months from the date of first registration (unlimited mileage for first 24 months, then limited to a total of 60,000 miles or 3 years, whichever comes first). Assistance is provided within the UK & Northern Ireland only at roadside, home and includes national recovery and onward travel. Renault Assistance applies to mechanical or electrical defects which are covered by warranty.

For Renault Assistance Terms and Conditions please visit www. renault.co.uk/assistance

## EasyLife Service Plan

Renault's EasyLife Service Plan is the ultimate package to provide care free servicing for the first 3 years or 30,000 miles (which ever is sooner). It really is the hassle free way to take care of our Renault and benefits from:

- Inflation Proof Servicing You know exactly what you'll pay and there are no hidden costs
- Peace of Mind No matter where life takes you, we'll be there in over 5000 workshops across Europe
- Renault Expertise & Quality Our highly trained technicians know your Renault inside out

The EasyLife Service Plan contains Renault services in-line with the manufacturer's service schedule, plus comes with a complimentary vehicle health check to ensure your Renault is in the best condition possible.

EasyLife servicing and warranty enhancements also available. Refer to the Price Guide for more details.

One off\* and monthly\*\* payment options available.

## Finance options\*\*\*

There are a wide variety of ways in which the purchase of a new vehicle can be financed. Renault Finance offers all of them, so whether you're a fleet buyer or private buyer, Renault Finance is ideally placed to tell you which plan or combination of plans best suits your needs and circumstances.

#### Renault car insurance<sup>1</sup>

A car as well designed as your Renault deserves an insurance policy to match. Renault Insurance has been specifically created to provide superb protection for you and your car. Unlike most other UK insurers, in the event of an accident, Renault Insurance will have your Renault repaired at a Renault Approved Bodyshop using only Renault approved parts and approved repair methods. This maintains your Renault's safety rating, protects its resale value and preserves its Renault warranty'. Renault Insurance also offers a courtesy car for the duration of a repair at a Renault Approved Bodyshop.

Renault car insurance: 0330 102 7794† www.renaultcarinsurance.co.uk

Lines are open Mon - Thurs 8.30am - 7pm, Fri 9am - 6pm, Sat 9am - 5pm

#### Renault iCare

Is an innovative Service, Maintenance & Repair product that supplies Business customers with a fully supported, managed hassle free service and maintenance package.

Renault iCare is a "Pay-As-You-Go" product that insures your vehicle is maintained by Renault technical experts when work is required.

iCare provides the following benefits:

- Full Service, Maintenance & Repair cover in the Renault Dealer Network
- Tyres can be included within the contract at an additional fixed cost
- Ancillary equipment can also be included (at an additional fixed monthly cost)
- Excludes: Damage/Neglect/Abuse/Glass & Bulbs

- · A fixed, pre agreed pence per mile rate
- · No excess mileage charges at the end of the contract
- · No pooled mileage administration
- · Minimalise downtime

For more information and to obtain a quote based on your requirements, please speak to your local Renault Business dealer or visit www.renault.co.uk/icare

#### **Customer Relations**

Renault knows the value of communicating with its customers and we have established effective ways to keep in touch with you. If after speaking to your local Renault dealership you are not completely satisfied, please contact the Renault UK Customer Relations Team on 0344 3350000† (Mon-Fri 8.00am to 6.00pm. Closed on Bank Holidays. Live Chat Mon-Fri 8.00am to 9.00pm). You can also visit our website www.renault.co.uk or write to us at: Renault UK Ltd, The Rivers Office Park, Denham Way, Maple Cross, Rickmansworth, Hertfordshire, WD3 9YS.



